intec colorcut

Digital flatbed cutters for on demand applications

Range of tables to suit applications, class-leading force for both cutting and creasing, QR / barcode-reading camera / sensor retrieves associated cut files, software included

Flatbed range

colorcur

Digital Die Cutte

H



Cut absolutely any shape ColorCut flatbeds

Designed in the UK, beautifully engineered, totally accurate and highly affordable. The Intec ColorCut flatbed series defines a new industry standard.

Perfect for light to medium run production of two and three dimensional items, the ColorCut series offers a range of machines to suit the cutting and creasing of virtually any form of print, from cardboard packaging for high-end products and protective cartons – to synthetic point-of-sale items and kiss-cut adhesive labels. The ability to digitally produce single items on demand, also makes the ColorCut perfect for prototyping.

Bespoke, market-leading software brings many advanced features to aid design and production.

atbed cutting & creasing







No matter whether you produce 2D point-of-sale and labels or 3D packaging and displays – ColorCut flatbed cutting tables will perform effortlessly, and on demand.

Cartons, packaging, point of sale & kiss cut labels all with one system!

ColorCut flatbeds come complete with a selection of cutting blades and mats to suit a wide range of materials being cut including lightweight papers, cards, label stock and synthetic substrates.

Create stunning packaging with superb creasing and crisp cut lines/perforations on heavier-weight stocks for items such as luxury product packaging, gift boxes, utility packing and much more by using the supplied

superior grey felt cutting mat and industrial circlip blades (included with every flatbed) making it suitable for use with heavier-weight materials.

Perfect kiss-cut labels, interior and exterior pointof-sale, novelty greetings cards and vinyl decals can also be produced when used in conjunction with the provided self-healing cutting mat.



Cut, crease, perforate and score card & labels Wide choice of models from SRA3 to B1⁺ cutting tables







one

One

color

intec

Flatbed cutters 3

111111111

Server Station

Seriously better ColorCut flatbed cutters

ColorCut flatbeds have been designed and developed to deliver the accuracy, speed, ease-of-use and reliability demanded by print professionals.

Intec has invested in producing a reliable, class-leading system which is intuitive and simple to use. It seamlessly integrates with the leading graphic design packages (Adobe® Illustrator® or CorelDRAW®) enabling you to use the design software you already know.

Cutting your jobs is effortless, as sheets are placed on the cutter, your jobs are retrieved automatically enabling ColorCut flatbeds to be used by any member of your team, ensuring additional and unique profit-making opportunities without added cost.





Engineered for reliability. Designed in the UK, the ColorCut flatbed range has a pediaree of solid engineering, robust mechanical parts, the latest high-tech electronics and simplicity of use - all at an extremely affordable price point!


Digital die cutting. Using advanced digital contour cutting technology, the flatbed tools follow artwork



cut and crease lines drawn in Adobe[®] Illustrator[®] or CorelDRAW[®] – no need to purchase and wait for traditional dies to be made.

Deliver on demand. Cuts a typical SRA3 sheet in just 30 60 seconds. This enables users to easily and affordably produce anything from as little as one or as many as 1,000 sheets per day.





Vacuum hold down table. Sheets are held securely in place on either a green self-healing or superior grey felt cutting mat, by a vacuum produced by a powerful centrifugal air pump. Suction passes through the perforated hold down table and the mat, keeping sheets flat and secure.

Job sensing. Perfect registration of the printed sheets to the desired cut line is guaranteed by the presence of an optical sensor or CCD camera, which reads page marks and barcode/ QR code (see software section), and enables the dual tool head to follow the path of drawn vector lines.

Batch productivity. Multiple sheets can be placed on the cutting mat and with the control settings designated to 'batch productivity', ColorCut will proceed to work on each sheet in turn thus speeding productivity even further!

Dual tool cutting head. Delivering at least twice the pressure of other models in its class, the ColorCut flatbeds use a dual tool head where both tools operate independently from each other, for all functions, reducing operation time and improving productivity. The creasing tool is double-ended, offering a choice of wide or narrow crease, as required.

Fingertip control. The intuitive touch screen control panel integrates with ColorCut Pro (see software section) and display's easy to follow instructions, ensuring operators are able to respond effectively to system requirements.

High power vacuum included. All Intec ColorCut flatbeds come with an extremely powerful centrifugal air pump which provides the power, to hold down printed sheets, onto the cutting table. An auto cut-off feature announces the end of each cut sheet. The pump is housed within an attractive, purpose made acoustic housing and supplied with an effective silencer*.


*optional for the FB550 model






1. Dual tool head delivers class-leading force to both the crease and cut tools

2. Job coding 3. Vacuum hold down revolutionises table with choice of functionality and line cutting mats tasks



4. Immersive 5" touch screen control panel

color CUT Flatbed cutters 5



ColorCut Pro 3 software

Digital Die Cutting for Intec

ColorCut Pro has been developed exclusively by Intec to work the way you work - no new software to learn when designing your jobs - and offers key productivity features to deliver exactly the kind of user experience that we know the print finishing industry demands. We offer two working modes within the ColorCut Pro application and the mode used is model dependent.

CD

Barcode Mode - FB550

Job barcoding. The generation of job barcodes revolutionises the production and job filing process. ColorCut Pro can automatically create a barcode specifically dedicated to an individual cut file, to add to the print PDF. When the flatbed's optical sensor reads the barcode on the printed sheet, ColorCut Pro automatically pulls that file up on screen, ready to cut.

This system works with the FB550.

QR Code Mode - FB775 & FB1175 **QR code reading.** This is a

progressive and exciting development of ColorCut Pro software. The flatbed utilises 8th generation ARMS technology with an on board Vision3 CCD video camera, scanning the QR code, to instantly retrieve the associated cut/crease file and read SmartMarks for perfect registration.

This system works with the FB775 and FB1175 models and other Intec auto feed finishing solutions.



A flatbed to suit all applications ColorCut model options

Depending upon typical job type, run volumes and physical space, there's a ColorCut flatbed to suit virtually all users.

Full system specifications available on rear of brochure.



MODEL FEATURES FB550

GENERAL



Market position Ideal for small commercial printers, graphic design, media and marketing companies or inplants seeking to cut and crease on SRA3 or up to 350mm x 488mm sheets for on demand applications. Produce one offs or hundreds of boxes for prototypes, packaging, greetings cards - also suitable for kiss-cut label sheets.

Supplied with double-ended creasing tool and an adjustable cutting tool which accepts a range of blades for different media types.

Add the optional silencer for a whisper quiet working environment.



Market position With a larger cutting table, the FB775 can handle B2 folders, and larger sheets. However, it's the combination of the aggressive price point along with the ability to place 2 x SRA3 sheets next to each other (or 4 x SRA4), for light production applications, which enables users to achieve higher productivity. With less time taken placing sheets on the table, this cutter is a very popular model. The FB775 comes with an upgraded registration system to include 8th generation ARMS sensing, for faster job retrieval and 300% faster job registration, making it great for multiple sheet cutting; the Vision3 CCD camera will auto find the position of each sheet.

Also includes a higher power 750W vacuum bed, to cut a wider range of media and an acoustic muffler, to ensure the flatbed comfortably fits within any work environment.

Maximum media area	580mm x 800mm	
Effective contour cutting area	480mm x 715mm	
Cutting force	1200gf	
Creasing force	1500gf	
Speed settings	High Definition / Standard / Fast	
Maximum cutting speed	750 / 960 / 1,200mm per second	
Dual tool functionality	Blade holder and crease tool	
Registration system	High speed - Vision3 CCD camera	
	using 8th Generation ARMS technology	
Job recognition	Advanced QR code for instant job	
	recognition and registration	
GENERAL		
Media hold-down method	750W Vacuum suction	
Acoustic cover for vacuum pump	Yes	
Silencer	Included	
Stand	Included	
Weight (uncrated)	96kg	
Max' dimensions* L x W x H	1280 x 1100 x 1080mm	

Note to all devices:

Maximum dimensions relate to assembled machines and reflect full extremities of each device to allow for aspects such as tool beam and vacuum hose



MODEL FEATURES FB1175			
Maximum media area	800mm x 1100mm		
Effective contour cutting area	750mm x 1095mm		
Cutting force	1200gf		
Creasing force	1500gf		
Speed settings	High Definition / Standard / Fast		
Maximum cutting speed	750 / 960 / 1,200mm per second		
Dual tool functionality	Blade holder and crease tool		
Registration system	High speed - Vision3 CCD camera		
	using 8th Generation ARMS technolog		
Job recognition	Advanced QR code for instant job		
	recognition and registration		
GENERAL			
Media hold-down method	1000W Vacuum suction		
Acoustic cover for vacuum pump	Yes		
Silencer	Included		
Stand	Included		

Maximum media area 350mm x 520mm Effective contour cutting area 330mm x 488mm Cutting force 960gf Creasing force 960gf N/A Speed settings Maximum cutting speed 600mm/second Dual tool functionality Blade holder and crease tool High resolution optical IR sensor using Registration system 7th Generation ARMS technology Job recognition Job barcoding for cut file recognition, retrieval from job library and registration

Media hold-down method	400W Vacuum suction	
Acoustic cover for vacuum pump	Yes	
Silencer	Optional	
Stand	Included	
Weight (uncrated)	69kg	
Max' dimensions* L x W x H	900 x 870 x 1020mm	

COLOR CUT Flatbed cutters 7



Take full control with ColorCut Pro software

Intec has developed and produced dedicated software which is supplied with all ColorCut flatbed cutting tables. This optimises contour cutting capabilities and helps users cut projects with simplicity and precision.

Making production tasks, easy!

- No new drawing program to learn
- ColorCut Pro accepts vector lines directly from Adobe Illustrator or CorelDRAW
- Line colour identification

•

- Material/Action Database
- Control tools speed & force using SmartLine colour
- Productivity mode enables multiple sheet cutting
- Generate and assign barcodes or QR codes to jobs, saving the cutting file to the job database for retrieval later

• Cut with or without registration marks

- Automatic sensor calibration
- - up to 5mm
 - Automatically turns off vacuum after cutting
 - Cutting interface can be independent of user's drawing program

ColorCut Pro \bigcirc **Bespoke software**

ColorCut Pro explained

ColorCut Pro. Is a stand-alone application with a plugin, that can be installed on remote computers anywhere within the workflow environment, to perform contour cutting of paper card and synthetics. Intec offers a complete turnkey solutions because we manufacture both the hardware and develop the software for our range of ColorCut flatbed machines.

For creatives. The core application enables artworkers to generate barcoded or QR coded cut files with associated job numbers, as an integral part of their design, for instant job recognition and file retrieval.

For print finishers. The ColorCut Job Library enables users to retrieve previously prepared cut files without the need to launch Adobe® Illustrator® or CorelDRAW[®]. This is typically used in a production environment, remote from the design studio and may be further enhanced if using the optional Server Station.

Software development. Intec currently offers two modes within its ColorCut Pro software, both delivering the same operator functionality but differing in the way its generates and reads the data. ColorCut Pro automatically generates either a barcode, for the FB550 which uses an on-board optical sensor - or a QR code for the FB775 and FB1175, with on-board Vision3 CCD camera, to read and cut digital files.

The software is supplied with each flatbed cutter and fully integrates with the leading drawing packages; Adobe Illustrator and CorelDRAW.

Contour cut with ColorCut Pro

The on board sensor/camera reads the generated barcode or QR code on each printed sheet and retrieves the associated cutting file from the ColorCut Pro Job Library. The user can also key-in the job number, to pull up cut files, should there be a need to remove these from the printed sheet for artworking purposes.

The on board sensor/camera also reads the registration SmartMarks placed in each corner of the sheet, for positional accuracy. Advanced features compensate for print skew or positioning skew to ensure precise cut registration.

Create and modify. Being fully integrated with Adobe Illustrator and CorelDRAW, ColorCut Pro allows users to re-open artwork that requires design elements to be edited.

Once edited, simply recreate a new cut file and its data at a keystroke.

Colour recognition. Working with vector lines in the design, it is possible to set-up cutting/ creasing processes using different line colours. This feature recognises different colours, allowing users to set different types of operation, and the sequence in which they are performed.

1838974

Crease

A 11/11/1

Final cut



Clear Color

Score

Perforation

First Cut

First Cut

Assign To Color

Productivity controls for production runs. Multiple sheets **SmartLine control.** There is no need to draw different types can be placed on the table at the same time and ColorCut of lines in your artwork, such as dotted or dashed, using a Pro can be set to search for each sheet and cut it - improving solid vector line is all that is required. By specifying given lines in certain colours, ColorCut Pro can productivity.



Material database. It's possible to assign a tool; cutting or creasing, along with tool speed and force for each action or material used. This enables users to achieve precisely the correct control for each task. Settings can be saved so users can quickly and easily recall them for future jobs.



IR sensor scanning barcodes on the FB550 mode

a a la ser a ser

be used to designate the required tasks to each line colour i.e. red to cut, blue to perforate, green to crease etc.

For complex designs it is possible to change the cutting

sequence and order - for example; cut all hanging slots as the first task, perforate the dispensing hole as the second task, perform all creasing next or cut outer shape as final task, etc. This feature can also be used to good affect if the finished item is to be retained within the sheet - simply set the final cut task to contain small 'tags' to hold the design in place.

Origin the sensor and click start. With ColorCut Pro, once the cutting head is positioned on the first registration mark and the origin point is set, the flatbeds sensor will automatically detect the sheet's 2nd, 3rd and 4th registration marks and compensate for any scale, skew or positional errors - cutting will then automatically start.

X Settings	Productivity
CUT SETTING : 8 c	olors
Color (R. G. 8) 0	Sus Serting 🗠 +
• (0,255,255)	CONCERTS IN
\$ (255,255,0)	Perforation
(0,0,0)	Score ^
(0,255,0)	First Cut
\$ (255,0,255)	Final Cut 🗸 🗸
Object End Point Oversul	
On :	1.5 mm
cut Cut First Final Cut First Cut	La
Assign To Color	Clear Color
Editing Material Type: Fina	ê Gui
Use Test O Crease	e ⊛ Cut ◯ Ignore
Double Ress	
	~
Line Style Solid	and the second se
Cut Length 0	Gap Length Q

A comprehensive range of tools and accessories made for ColorCut



As you'd expect from a serious production system, many of the parts are available as replacements.

A full range of original manufacturer parts and accessories are available for after-market purchase. Spares can be purchased at time of ordering the flatbed and/or shipped overnight as and when required.

Creasing tool. This tool is doubleended, offering a choice of tips for either wide or narrow creases, as desired, Precision engineered, this tool sits in the dual tool head.

Cutting tool. This precision engineered component sits in the dual tool head and holds the cutting blade of choice. The tool is manually adjustable to obtain the desired amount of 'blade out' for the job in hand.

Calibration tool. Used at set up and then periodically, to calibrate the cutter.

Cutting mats. Green self-healing mat is manufactured from a particular rubberised compound enabling blades to sink into its surface without causing surface damage. This mat is ideal for obtaining crisp cuts on thinner materials. Vacuum suction flows through the perforations to hold printed sheets in position.

The grey felt mat is perfect for achieving deeper creasing lines and cuts on thicker substrates. The natural density of the fibres allows the vacuum flow to pass through it for sheet retention.

Acoustic silencer. Reduces sound level of vacuum pump.

Cutting blades. These ultra-sharp and hard-wearing blades come in two types and three blade angles. Either as a pack of three the same or as a mixed pack.



Blades:


- Yellow 30° 1mm ø for film, very soft material, thin label material
- Red 45° 1mm ø - typically for labels, stickers, and thin paper/card
- 60° 1mm ø for hard media. Blue The sharply angled tip provides a sharper point edge. Suitable for penetrating harder media types

Circlip blades:

- Red 45° 1.4mm ø - Most packing board up to 750 micron. Circlip provides better pressure and improves blade direction changes on dense media, from 0.25 to 0.75 mm thick
- Blue 60° 1.4mm ø For dense, rigid or thick media. Sharply angled tip provides a sharp point ideal for polyester, PVC or magnetic materials. 0.25 to 1.2mm







Blade legend: 1.30° blade 2. 45° blade 3.60° blade 4. 45° circlip knife 5. 60° circlip knife





ColorCut Pro Server Station

The optional ColorCut Pro Server Station streamlines production workflow and automates productivity.

The supplied ColorCut Pro software can of course be used as a stand-alone application - however the optional ColorCut Pro Server Station is strongly recommended, as it provides an enhanced user interface, which significantly increases the power and functionality of the ColorCut Pro software suite. Plus it frees up graphic designers' computers, so they can get on with the job of designing more jobs - while print finishing operators can use the simple interface provided on the Server Station, as a production device to cut, crease and finish the jobs.

What is the Server Station? The Server Station is a hardware workstation & software bundle compromising of an ergonomic, free-standing workstation pre-installed with additional ColorCut Pro software suite, which includes:

- Production Studio + additional user licence
- Template Maker
- Job Library Manager

Running a stand-alone version of ColorCut Pro on the Server Station acts as a network hub enabling Mac and PC users to send their cut jobs from the ColorCut Pro client on their graphic design PCs &/or MACs, directly to the Server Station. This builds a central library of cutting jobs ensuring the operator can access all jobs saved to the ColorCut Pro Job Library at any time, without requiring Adobe® Illustrator® or CorelDRAW[®] and without having to re-open the original file. This free's up your graphic designers and enables them to continue working making the server station a compelling addition for both Mac or PC environments.

Key features:

- Mac or PC systems running ColorCut Pro, can transfer cut files over the network to the ColorCut Pro Job Library on the Server Station.
- Assigned job numbers, barcodes or QR codes enable instant retrieval of the associated cutting file
- Designers can adjust cutting file settings without having to re-open the original design and artwork file
- No skilled operators required. ColorCut Pro stands alone, which means cutting operatives do not require access to Adobe Illustrator or CoreIDRAW in order to cut jobs.



COOPEUT Flatbed cutters 11

The software components explained.

In the design phase, jobs created by graphic designers using ColorCut Pro Client and saved into ColorCut Pro's Job Library.

Production Studio: The core application for production and operating of the cutter. The easy-to-use interface enables an operator to position sheets for cutting and click START on the software. The Barcode/QR Code printed on the job sheet enables ColorCut Pro Production Studio to automatically and instantly retrieve the correct cutting file, then start cutting your jobs. Job numbers can also be used, enabling an operator to load and send jobs directly to the cutter without need for any additional software.

Template Maker: Create die-cut templates for a range of simple cartons and shaped items with your own dimensions in just a few seconds. The intuitiive program allows for a wide range of options to tailor X, Y, Z dimensions, flaps, tucks, creasing and perforations etc. Templates can then be exported to Adobe Illustrator or CorelDRAW for immediate use.

ColorCut Pro's Job Library Manager: Adds a sophisticated level of control enabling custom iob naming and identification. searching, viewing and even assigning unique or custom actions to specific barcode/QR code or Job numbers (Only available with the ColorCut Pro Server Station).

Additional software licence: Is a real benefit for the workforce, as it allows for two additional user seats for multiple ColorCut Pro Clients - which really helps in a networked environment.

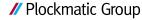
Specifications

		1		
MODEL / POSITION	FB575	FB775	FB1175	
Format/Size	SRA3 / US Tabloid Extra	B2 (2 x SRA3) / US ARCH C (2x Tabloid Extra)	B1+ (4 x SRA3) / US ARCH E1 (4 x Tabloid Extra)	
Market		packaging and sheet card cutting system – also suitab		
CUT AREA	r tototype and light production, on-demand	packaging and sheet card cutting system – also suitab	ie iui sheel iabeis	
Maximum media area	350mm x 520mm	580mm x 800mm	800mm x 1100mm	
Effective contour cutting area	330mm x 488mm	480mm x 715mm	750mm x 1095mm	
Stand	Included		Included	
Media hold-down method	400W Vacuum suction	750W Vacuum suction	1000W Vacuum suction	
Acoustic Muffler / Silencer	Optional	Included	Included	
CUTTING CONTROL				
Cutting Carriage		ool Cutting Carriage, 2 independently operated Tool po	sitions	
Cutting Force	Tool1 up to 960gf Tool2 up to 960gf	Tool (Cut) up to 1,200gf (1.2Kg) Tool2 (Crease) up to 1,500gf (1.5Kg)		
Max cutting depth	Paper/card up to 600 micron/600gsm, Max. depth 1mm (low density substrate ie. Foamboard), High Density Substrates: PVC - up to 0.4mm, PET - up to 0.3mm, magnetic sticker - up to 600µ	Paper/card up to 1000 micron/800gsm, Max. depth 1.2mm (low density substrate ie. rice paper / Foamboard, Beermat). High Density Substrates: PVC - up to 0.4mm, PET - up to 0.3mm, magnetic sticker - up to 600µ		
Max speed*	600mm/s	High Definition: 750mm/s Standard Mode: 960mm/s Fast Mode: 1,200mm/s		
Programmable resolution	HPGL 0.025mm	HPGL 0.025mm	HPGL 0.025mm	
Typical Cut accuracy	+/- 125 μ	+/- 125 μ	+/- 125 μ	
Mountable tools	3 tools supplied as standard for either tool p	oosition: Blade holder, creasing tool & pen tool		
Available tools Blades:	1mm : Yellow - 30° cemented carbide blade - for t	hin film and very soft material		
	1mm : Red - 45° cemented carbide blade - for a	adhesive stickers, thin card under 0.25mm		
	1mm : Blue - 60° cemented carbide blade - for hard media. The sharply angled tip provides a sharper point edge. Suitable for penetrating harder media type (restricted by maximum limit of flatbed)			
	 1.4mm : Red - 45° circlip cemented carbide blade - for most packing board up to 750 micron. Circlip provides better pressure and improves blade directic changes on dense media, from 0.25 to 0.75 mm thick 			
	1.4mm : Blue - 60° circlip cemented carbide blade - for dense, rigid or thick media. Sharply angled tip provides a sharp point ideal for polyester, PVC or magnetic materials. 0.25 - 1.2mm			
Creasing tool:				
Pen holder:	Pen, plotting pen, also used for calibration s	sensor		
SOFTWARE & CONNECTIVITY				
File formats	ColorCut Pro (only). ColorCut Pro cut files are created u	using the ColorCut plugin (bolow)		
ColorCut Pro (Plug-in)	ColorCut Pro Client (supplied) is a plugin for Adobe® Illus		oither app) Automatically adds out registration targets	
ColorCut Pro (Production Studio)	(PageMARKs), BarCodes/QR Codes and Job numbers it ColorCut Pro - Production Studio (Supplied) (PC ONLY) PC and will send cut files [‡] from the ColorCut Pro Job Lik ‡ The ColorCut Pro Job Library is a repository of cut files alread	to the cut files. Then creates the cut files and sends cu is used to send cutting jobs to the cutter. ColorCut Pr brary (on same network LAN/WLAN as Graphic Design	ut files to the ColorCut Pro Job library. ro - Production Studio can be installed on a stand alone n MAC's or PC's).	
	Alternatively, ColorCut Pro Production Studio can also b	e installed on a Graphic Designers PC to send cut files	directly from a Graphics application to the cutter.	
Job Identifier	Barcode &/or Job Number	QR Code &/or Job Number	QR Code &/or Job Number	
ColorCut Pro - (Plugin) compatibility	PC: Direct Plugin to: Adobe® Illustrator® (all versions), CoreIDRAW® X3 - X8 - Mac: Adobe® Illustrator® CC 2018 onwards			
ColorCut Pro - Production Studio Minimum PC requirements	Windows 10 Pro x64 bit, 4 GB of RAM Recommended Resolution: 1280x960 or higher. 1 x USB*.			
REGISTRATION CONTROL				
Registration system	IR registration system, reads registration marks, corrects linear and angular positional differences. Advanced 8th generation ARMS (Automatic Registration Mark System), Uses hi-res CCD camera syste to read QR codes for instant job retrieval, also accurately reads registration marks, corrects linear, scale			
	Reads BarCodes for Job Identification.	skew and rotational/angular positional differences	s adapting the cut file as required.	
POWER REQUIREMENTS				
Cutting Table - Power/Voltage (cutter)	200W, 3.0A , 110V 220V (Voltage specific)			
Power (vacuum pump)	400W, 110V / 3.9A (vacuum)	750W, 110V / 10.8A (vacuum)	1000W, 110V / 16.5A (vacuum)	
	400W, 230V / 2.7A (vacuum)	750W, 230V / 4.5A (vacuum)	1000W, 240V / 9A (vacuum)	
Approvals	Complies with CE and RoHs directive, VCCi			
GENERAL				
	COlica	0.01/2	100kg	
Weight (unpacked)	69kg	82kg	109kg	
Max' dimensions* (unpacked) LxWxH	900 x 870 x 1020mm	1150 x 1100 x 1010mm	1550 x 1350 x 1010mm	
Weight (crated)	102kg	167kg	246kg	
Dimensions (crated) L x W x H	1270 x 890 x 550mm	1540 x 1120 x 570mm	1860 x 1490 x 620mm	

* Maximum dimensions relate to assembled machines and reflect full extremities of each device to allow for aspects such as tool beam and vacuum hose.



Intec Printing Solutions Limited Unit 11B, Dawkins Industrial Estate, Poole, Dorset BH15 4JP UK Tel: +44 (0) 1202 845 960 Email: sales@intecprinters.com www.intecprinters.com



© 2022 Intec Printing Solutions. Intec brand names and products are the intel^llectual property and copyright of Intec Printing Solutions. Adobe Illustrator is a registered trade mark of Adobe Systems Incorporated in the United States and/or other countries. All other trademarks are acknowledged. Equipment specifications are subject to change without prior notice. All statistics are variable depending upon external conditions, media type, weight and formats. E&OE